# FUND FACTSHEET EDENTREE GLOBAL SUSTAINABLE GOVERNMENT BOND FUND SHARE CLASS B



March 2025

# **Fund Manager**

Manager Name: David Katimbo-Mugwanya
Start Date: 28/10/2024

#### **Price Information**

 Single price:
 98.94p (as at 31/03/2025)

 Currency:
 GBP

 Pricing:
 Daily

 Weighted Yield to Maturity:
 3.2825

 Duration:
 6.89

#### **Fund Facts**

**Fund Size:** £65.22m Investment Association IA Global Government Bond Sector: Bloomberg Global Index\*\*: Aggregate Treasuries Total Return Index Hedged GBP **Asset Class:** Fixed Income **Fund Launch** 28/10/2024 Date: **Share Class** 28/10/2024 **Inception Date:** Domicile: United Kingdom ISA: Eligible No. of **Holdings:** 

### **Identifiers**

 SEDOL:
 BQ3S499

 ISIN:
 GB00BQ3S4994

#### **Dividends**

Ex-Dividend Date: 01/01, 01/04, 01/07, 01/10

Dividend Pay Date: 28/02, 31/05, 31/08, 30/11

## Charges

 AMC:
 0.35%

 Ongoing Charge:
 0.40%

 Initial Charge:
 0.00%



## **Financial Objective**

The Fund aims to generate a regular income payable quarterly with some capital growth over a period of five years or more through investment in a portfolio of government and government-related green, social, sustainable, or impact bonds.

## **Sustainability Objective**

To invest in government and government-related green, social, sustainable or impact bonds whose proceeds will be used to finance new or existing projects that support a reduction in the level of carbon emissions caused by human activities (measured in tonnes of carbon dioxide equivalent CO2 avoided), and/or to enable greater access to basic social services (measured in number of beneficiaries).

# **Cumulative Performance (as at 31/03/2025)**

Returns not available as there is less than one year performance data

# **Cumulative Performance (as at 31/03/2025)**

Returns not available as there is less than one year performance data

# Discrete Annual Performance (as at 31/12/2024)

Returns not available as there is less than one year performance data

As this Fund was only launched in October 2024 there is insufficient data to provide a useful indication of past performance to investors. Past performance information will be shown when the Fund has been in existence for a complete calendar year.

## **Top Holdings**

Name	
UK(GOVT OF)0.875% SNR 31/07/33 GBP1000	3.00%
GERMANY(FED REP)1.3% BDS 15/10/2027 EUR0.01	2.98%
CANADA(GOVT OF)3.5% DEB 01/03/34 CAD1'R713	2.89%
EUROPEAN INVT BK 4.375% SNR 4.375% 10/10/2031	2.69%
KREDITANST FUR WIE 4.375% GTD SNR 28/02/34 USD	2.63%
JAPAN(GOVT OF)0.7% SNR 20/12/33 JPY50000	2.58%
INTL BANK RECON&DV 3.875% SNR 28/08/34 USD1000	2.57%
INTL BK FOR RECON 3.875% DUE 10-16-2029	2.57%
INTERNATIONAL BK FOR RECON & DEV SUSTAINABLE DEV BD 4.5% 04-10-2031	2.40%
ITALY(REP OF)4% BDS 30/10/2031 EUR1000	2.33%

# **Ratings and Awards**

#### **Contact Information**

EdenTree Investment Management Sunderland, SR43 4AU

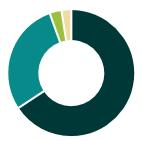
Investment Professionals | 0800 011 3821, or clientservice@edentreeim.com
Private Individuals | 0800 358 3010
www.edentreeim.com

Past performance should not be seen as a guide to future performance. The value of an investment and the income from it can fall as well as rise as a result of market and currency fluctuations, you may not get back the amount originally invested. This factsheet should not be interpreted as financial advice. If you are unsure which investment is most suited for you, the advice of a qualified financial adviser should be sought.

EdenTree Investment Management Limited (EdenTree) Reg. No. 2519319. Registered in England at Benefact House, 2000, Pioneer Avenue, Gloucester Business Park, Brockworth, Gloucester, GL3 4AW, United Kingdom. EdenTree is authorised and regulated by the Financial Conduct Authority and is a member of the Investment Association. Firm Reference Number 527473.

### **Asset Breakdown**





# **ESG Bond Labelling**



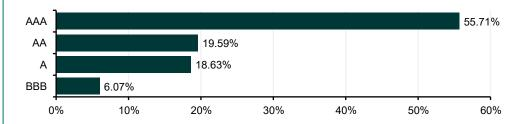


# **Currency Allocation**

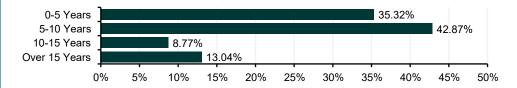
USD	35.13%
EUR	33.12%
JPY	14.88%
GBP	9.29%
CAD	5.76%
AUD	1.82%



## **Bond Rating**



# **Bond Maturity**



Yield figures are as at 31/03/2025. Rounding may cause small differences in percentages included in this document.

\*\*We compare the fund's performance to the Bloomberg Global Aggregate Treasuries Total Return Index Hedged GBP Index, however the portfolio manager is not bound or influenced by the index when making investment decisions.

†AMC is charged to capital for all share classes of this fund which could constrain the potential growth of your investment.